

# Deck & Porch Information Application Guide

Revised: January 2025

A building permit is required in the Township of Puslinch for constructing a **Deck or Porch**. If you are new to the process or are uncertain of the permit application process/requirements, please consult the <u>Building Permit Process</u> webpage or contact <u>building@puslinch.ca</u> directly. This guide explains the requirements for submitting a building permit application for a Deck or Porch in greater detail.

#### **Building Permit Requirements:**

#### A building permit is required when:

- A deck or porch, of any size, is attached to an existing structure
- A deck measured at any point is 24" high or greater above finished grade, or
- Structural renovations/modifications will be made to an existing deck or porch.

#### Site plan (to scale & dimensioned) or survey of your lot including the following:

- Location and size of proposed deck or porch
- All other existing structures
- Sewage system (tank & leaching field) & well
- Distance to all property lines

#### Construction drawings (to scale & dimensioned) including the following:

- Plan view showing support posts, beams, floor joists, decking, stairs and landings.
- Side elevation(s) showing height of deck and porch
- Section details & connection to house.
- Guard details

#### Additional permits may be required from the below contacts:

If your property is located within a regulated conservation area, or a source water protection area, approval from the authorities having jurisdiction may also be required.

- Source Water Protection: <u>wellingtonwater.ca</u>
- Conservation Authority:
  - o GRCA: 519-621-2763 or grandriver.ca
  - o Halton: 905-336-1158 or conservationhalton.ca
  - o Hamilton: 905-525-2181 or conservationhamilton.ca

#### What is included in the cost of my building permit?



## Deck & Porch Information Application Guide

Revised: January 2025

- The cost of your permit includes the review of your proposed project to ensure building and zoning compliance, issuing of your building permit and the necessary building inspections.
- Please visit the Township website for the current building permit fees. All permit application fees are paid at time of application; we accept cheque and online payment by credit card, a convenience fee of 1.75% will be added to online payments.

#### How long does it take before I get my permit?

Once a complete application is made, the permit will be reviewed within a maximum
of 10 business days. Within that time period, your permit will be issued, or more
information regarding your project may be requested by the building department.

#### What inspections will be done?

- The following are the typical required inspections for your project:
  - i. Excavation/footing inspection prior to the pouring of concrete
  - ii. Framing inspection once all framing is complete
  - iii. Final inspection when your building is complete
- All mandatory inspections will be listed on the issued permit.

#### **Booking Inspections**

Please make your inspection request through **Cloudpermit**. If you have questions, you can email building@puslinch.ca or call the office at 519-763-1226 ext 180.

Inspections are conducted every Monday, Wednesday, Thursday and Friday. Inspection requests must be received no later than 3:00pm the business day before the requested date. (Example: Friday inspection must be requested before 3:00pm Thursday afternoon).

#### Any questions

Phone: 519-763-1226 ext 180
Email: <u>building@puslinch.ca</u>
Web: www.puslinch.ca

Permit applications are accepted online through CLOUDPERMIT, accessible through our website.

https://puslinch.ca/for-residents/home-property/building-renovation/



## SAMPLE SITE PLAN

Not to scale

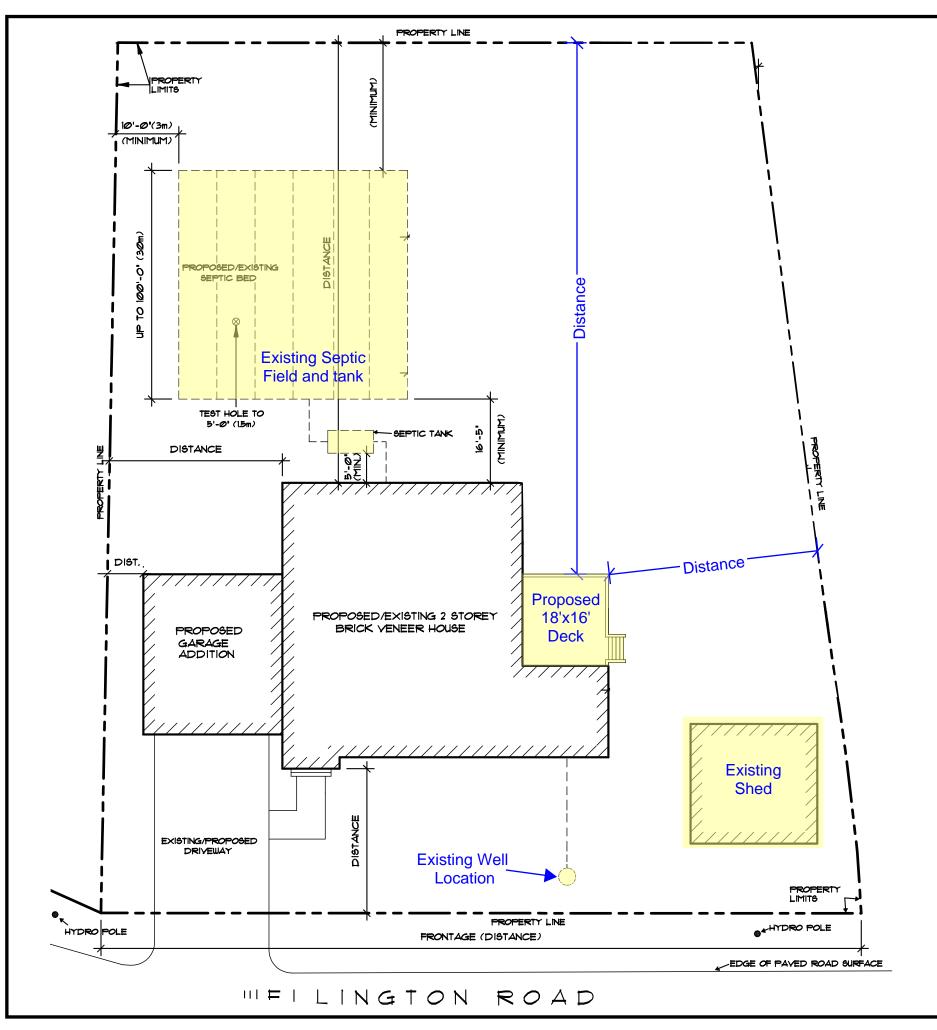
#### **LEGEND:**

XX

REQUIRED INFORMATION

UPDATED: -2025-

www.puslinch.ca



#### NOTES:

- DRAWINGS ARE FOR SAMPLE PURPOSES ONLY AND SHALL NOT BE USED FOR CONSTRUCTION.
- DO NOT SUBMIT THIS DRAWING AS PART OF YOUR PERMIT APPLICATION.
- 3. DETAILS SUBMITTED FOR REVIEW SHALL BE DRAWN TO A RECOGNIZABLE SCALE. (e.g. 1/2" 1'-0" OR 1" 1'-0".)

#### **ZONING:**

- 1. SETBACKS ARE THE SAME AS FOR A SINGLE FAMILY DWELLING.
- COVERED DECKS AND PORCHES COUNT TOWARD LOT COVERAGE.
- 3. REFER TO THE TOWNSHIPS
  COMPREHENSIVE ZONING BY-LAW FOR
  ALL ZONING REQUIREMENTS
  (www.puslinch.ca/by-laws) OR
  CONTACT US DIRECTLY AT
  planning@puslinch.ca

## ADDITIONAL PERMITS MAY BE REQUIRED FROM THE CONSERVATION AUTHORITY:

Please contact them directly at:

- 1. GRCA 519-621-2763 grandriver.ca
- 2. Halton 905-336-1158 conservationhalton.ca
- 3. Hamilton 905-525-2181 conservationhamilton.ca

### **INCLUDE SETBACK DISTANCES TO:**

Front Property Line:	
Rear Property Line:	
Side Yard Property Line:	
Septic Tank:	_
_	
Septic Bed:	_

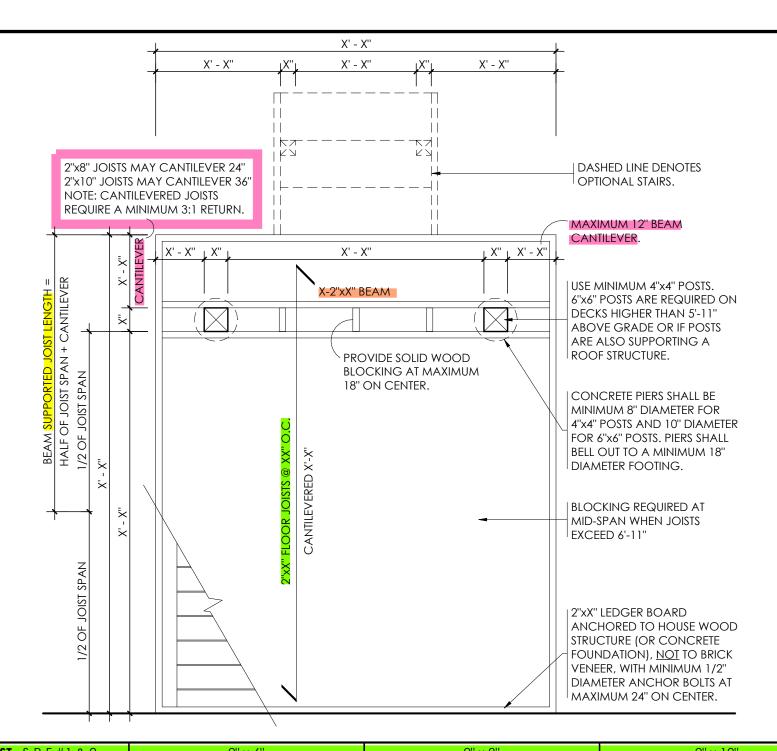


## **Deck Framing** Plan

Not to scale

**UPDATED**: -2025-

www.puslinch.ca



DECK JOIST S-P-F #1 & 2	2" x 6"			2" x 8"			2" x 10"		
FLOOR JOIST	SPACING - ON CENTRE			SPACING - ON CENTRE			SPACING - ON CENTRE		
	12"	16"	24"	12"	16"	24"	12''	16"	24"
STRAPPING	9' - 7''	8' - 11"	8' - 2"	11'-7"	11'-0"	10'-6"	13'-8"	13'-0''	12'-5"
BRIDGING	10' - 4"	9' - 5"	8' - 2"	12'-6"	11'-9"	10'-9"	14'-7"	13'-8"	12'-11"
BRIDGING & STRAPPING	10' - 4''	9' - 5''	8' - 2''	13'-2"	12'-3"	10'-9"	15'-2"	14'-2"	13'-2"
<b>DECK BEAM</b> S-P-F #1 & 2	2" x 8"		2" x 10"			2" x 12"			
	NUMBER OF MEMBERS			NUMBER OF MEMBERS			NUMBER OF MEMBERS		
SUPPORTED JOIST LENGTH	2-PLY	3-PLY	4-PLY	2-PLY	3-PLY	4-PLY	2-PLY	3-PLY	4-PLY
8' - 0''	8' - 7''	10'-1"	11'-1"	10'-6"	12'-10"	14'-2"	12'-2"	15'-0''	17'-3"
10' - 0''	7'-8''	9'-4"	10'-4"	9'-4"	11'-6"	13'-2"	10'-10''	13'-5"	15'-6"
12' - 0"	7'-0''	8'-7"	9'-8''	8'-6"	10'-6"	12'-2"	9'-11"	12'-3"	14'-2"
14' - 0''	6'-6"	8'-0''	9'-2"	7'-11"	9'-9"	11'-3"	9'-2"	11'-4"	13'-1"
16' - 0''	6'-1"	7'-6''	8'-7"	7'-5''	9'-2"	10'-6"	8'-7''	10'-7"	12'-3"
18' - 0"	5'-9''	7'-1"	8'-2"	6'-11"	8'-7''	9'-11"	8'-1"	10'-0''	11'-6"
20' - 0''	5'-5''	6'-8''	7'-9''	6'-8''	8'-2"	9'-5"	7'-8''	9'-6''	11'-0''

#### **LEGEND**:

X'-X", X"

**DENOTES INFORMATION THAT** IS REQUIRED IN YOUR DRAWING 2"xX", XX PACKAGE. THIS INFORMATION CONSISTS OF DIMENSIONS, SIZES FOR STRUCTURAL **ELEMENTS AND OTHER** MATERIALS.

#### **NOTES:**

- 1. DRAWINGS ARE FOR SAMPLE PURPOSES ONLY AND SHALL NOT BE USED FOR CONSTRUCTION.
- 2. DO NOT SUBMIT THIS DRAWING AS PART OF YOUR PERMIT APPLICATION.
- DETAILS SUBMITTED FOR REVIEW SHALL BE DRAWN TO A RECOGNIZABLE SCALE. (e.g. 1/2" 1'-0" OR 1" 1'-0".)
- 4. ANY DECK STRUCTURE SUPPORTING A HOT TUB, SWIM SPA OR POOL SHALL BE **DESIGNED BY A STRUCTURAL** ENGINEER.
- IF HELICAL PILES ARE USED, AN ENGINEERED HELICAL PILE LAYOUT PLAN IS REQUIRED.

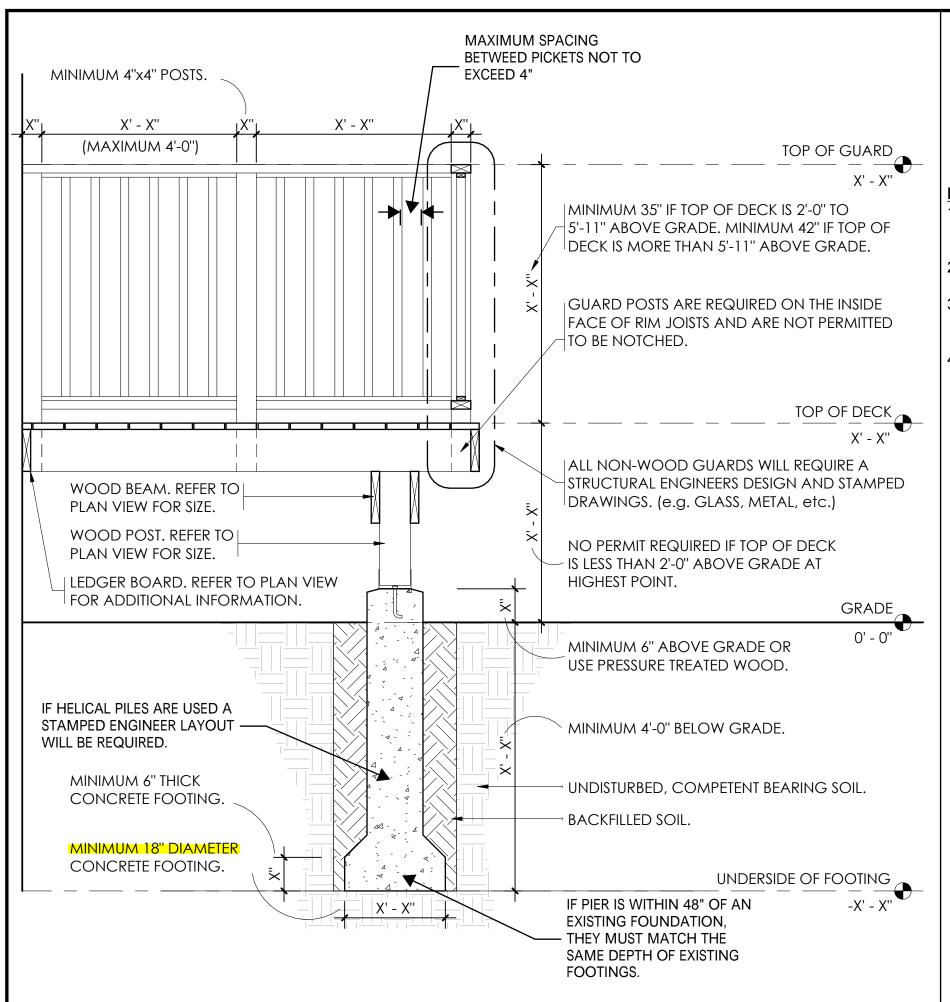


## **DECK** SECTION/ **ELEVATION**

Not to scale

**UPDATED:** -2025-

www.puslinch.ca



#### **LEGEND:**

X'-X", X"

**DENOTES INFORMATION THAT** IS REQUIRED IN YOUR DRAWING 2"xX", XX PACKAGE. THIS INFORMATION CONSISTS OF DIMENSIONS, SIZES FOR STRUCTURAL **ELEMENTS AND OTHER** MATERIALS.

#### **NOTES:**

- 1. DRAWINGS ARE FOR SAMPLE PURPOSES ONLY AND SHALL NOT BE USED FOR CONSTRUCTION.
- 2. DO NOT SUBMIT THIS DRAWING AS PART OF YOUR PERMIT APPLICATION.
- 3. DETAILS SUBMITTED FOR REVIEW SHALL BE DRAWN TO A RECOGNIZABLE SCALE. (e.g. 1/2" 1'-0" OR 1" 1'-0".)
- 4. ANY DECK STRUCTURE SUPPORTING A HOT TUB, SWIM SPA OR POOL SHALL BE **DESIGNED BY A STRUCTURAL** ENGINEER.

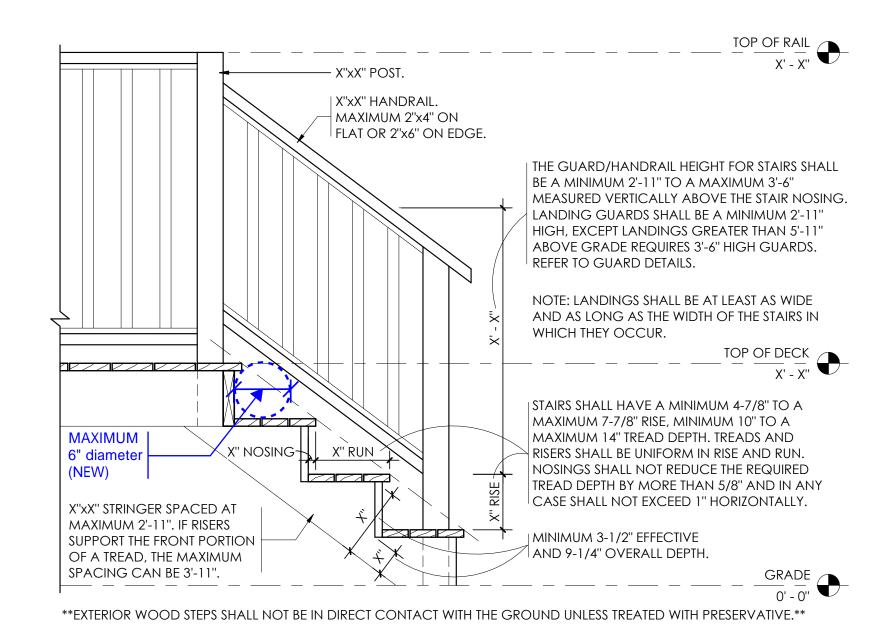


## **DECK** SECTION/ **STAIRS**

Not to scale

**UPDATED**: -2025-

www.puslinch.ca



**LEGEND:** 

X'-X", X"

**DENOTES INFORMATION THAT** IS REQUIRED IN YOUR DRAWING 2"xX", XX PACKAGE. THIS INFORMATION CONSISTS OF DIMENSIONS, SIZES FOR STRUCTURAL **ELEMENTS AND OTHER** MATERIALS.

#### **NOTES:**

- 1. DRAWINGS ARE FOR SAMPLE PURPOSES ONLY AND SHALL NOT BE USED FOR CONSTRUCTION.
- 2. DO NOT SUBMIT THIS DRAWING AS PART OF YOUR PERMIT APPLICATION.
- 3. DETAILS SUBMITTED FOR REVIEW SHALL BE DRAWN TO A RECOGNIZABLE SCALE. (e.g. 1/2" 1'-0" OR 1" 1'-0".)
- ANY DECK STRUCTURE SUPPORTING A HOT TUB, SWIM SPA OR POOL SHALL BE **DESIGNED BY A STRUCTURAL** ENGINEER.